

Disclaimer

This presentation and the information contained herein have been prepared by and is the sole responsibility of Gjensidige Forsikring ASA (the "Company"). Such information is being provided to you solely for your information and may not be reproduced, retransmitted, further distributed to any other person or published, in whole or in part, for any purpose. Failure to comply with this restriction may constitute a violation of applicable securities laws. The information and opinions presented herein are based on general information gathered at the time of writing and are therefore subject to change without notice. The Company assumes no obligations to update or correct any of the information set out herein.

These materials may contain statements about future events and expectations that are forward-looking statements. Any statement in these materials that is not a statement of historical fact including, without limitation, those regarding the Company's financial position, business strategy, plans and objectives of management for future operations is a forward-looking statement that involves known and unknown risks, uncertainties and other factors which may cause our actual results, performance or achievements of the Company to be materially different from any future results, performance or achievements expressed or implied by such forward-looking statements. Such forward-looking statements are based on numerous assumptions regarding the Company's present and future business strategies and the environment in which the Company will operate in the future. The Company assumes no obligations to update the forward-looking statements contained herein to reflect actual results, changes in assumptions or changes in factors affecting these statements.

This presentation does not constitute or form part of, and is not prepared or made in connection with, an offer or invitation to sell, or any solicitation of any offer to subscribe for or purchase any securities and nothing contained herein shall form the basis of any contract or commitment whatsoever. No reliance may be placed for any purposes whatsoever on the information contained in this presentation or on its completeness, accuracy or fairness. The information in this presentation is subject to verification, completion and change. The contents of this presentation have not been independently verified. While the Company relies on information obtained from sources believed to be reliable, it does not guarantee its accuracy or completeness. Accordingly, no representation or warranty, express or implied, is made or given by or on behalf of the Company or any of its owners, directors, officers or employees or any other person as to the accuracy, completeness or fairness of the information or opinions contained in this presentation. None of the Company, its affiliates or any of their respective advisors or representatives or any other person shall have any liability whatsoever (in negligence or otherwise) for any loss howsoever arising from any use of this presentation or its contents or otherwise arising in connection with the presentation. The Company's securities have not been and will not be registered under the US Securities Act of 1933, as amended (the "US Securities Act"), and are offered and sold only outside the United States in accordance with an exemption from registration provided by Regulation S of the US Securities Act.

This presentation should not form the basis of any investment decision. Investors and prospective investors in securities of any issuer mentioned herein are required to make their own independent investigation and appraisal of the business and financial condition of such company and the nature of the securities. Any decision to purchase securities in the context of a proposed offering of securities, if any, should be made solely on the basis of information contained in any offering documents published in relation to such an offering. For further information about the Company, reference is made public disclosures made by the Company, such as filings made with the Oslo Stock Exchange, periodic reports and other materials available on the Company's web pages.

Gjensidige Forsikring provides alternative performance measures (APMs) in the financial reports, in addition to the financial figures prepared in accordance with the International Financial Reporting Standards (IFRS). The measures are not defined in IFRS (International Financial Report Standards) and are not necessarily directly comparable to other companies' performance measures. The APMs are not intended to be a substitute for, or superior to, any IFRS measures of performance, but have been included to provide insight into Gjensidige's performance and represent important measures for how management governs the Group and its business activities. Key figures that are regulated by IFRS or other legislation, as well as non-financial information, are not regarded as APMs. Gjensidige's APMs are presented in the quarterly report and presentation. All APMs are presented with comparable figures for earlier periods. The APMs have generally been used consistently over time. Definitions and calculations can be found at www.gjensidige.no/group/investor-relations/reports.

Today's speakers and Q&A panel









Speakers

Q&A panel



Fundamentals of our business remain unchanged - Group strategy, risk appetite and operations are unaffected

New accounting standards impact where, when, and how specific items are recognised in financial statements

- No major impact on earnings
- No change to solvency position
- No change to dividend policy
- Lower 2022 opening balance of equity
- Minor changes in General Insurance results
- Some changes in KPIs for General Insurance
- More volatile Pension results
- Potential tax effect, pending regulatory decision

Revised financial targets, reflecting new accounting standards and higher interest rates

Annual financial targets from 2023

Combined ratio < 84% (from < 85%)

Primarily due to discounting of all claims reserves

Minor impact from larger premium base in denominator (Insurance revenue)

Unchanged

Cost ratio < 14%

Minor impact from IFRS 17

Return on Equity > 20% (from > 19%)

Primarily due to higher interest rates

Minor impact from lower equity

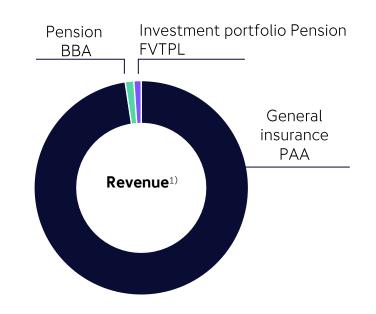
Solvency ratio 150-200%

Unchanged

No change in solvency position

Simplified approach (Premium Allocation Approach) chosen for majority of Group

Contract	Segment	Measurement model	Accounting standard
Insurance contracts	General Insurance (GI)	Premium Allocation Approach (PAA)	IFRS 17
Insurance contracts	Pension	Building Block Approach (BBA)	IFRS 17
Investment contracts	Investment portfolio Pension	Fair value through profit or loss (FVTPL)	IFRS 9



1) Preliminary revenue, YTD Q3 2022

/

Key elements in the new accounting standards

Measurements

IFRS 17

- Discounting of all claims reserves in General Insurance
 - ~20% under IFRS 4 (annuities)
- New elements:
 - o General Insurance and Pension:
 - Risk Adjustment (RA), reflecting compensation for uncertainty in cash flows
 - Pension:
 - Contractual Service Margin (CSM), reflecting unearned profit for providing future insurance coverage

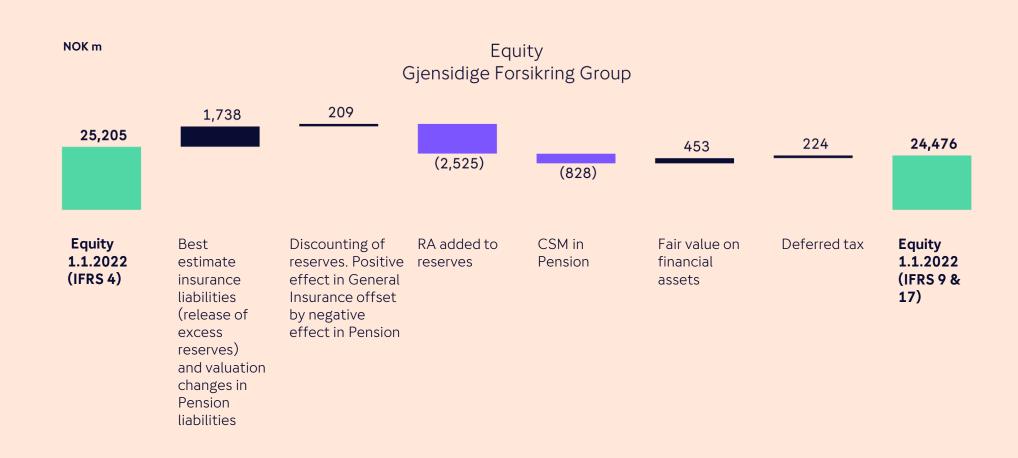
IFRS 9

• All financial assets at fair value through profit or loss (FVTPL)

Presentation and terminology

- Introduction of Insurance service result, similar to Underwriting result
- Liability for incurred claims (LIC) replaces claims provisions
- Liability for remaining coverage (LRC) replaces premium reserves and provision for unearned premiums

Lower preliminary 2022 opening balance of equity, mainly due to Risk Adjustment (RA) and Contractual Service Margin (CSM)



Key elements in the new accounting standards

Discount rates

• General Insurance: Swap interest rates

• Pension: EIOPA interest rates

- Choices based on market practice
- Good hedge between liabilities and assets for both segments

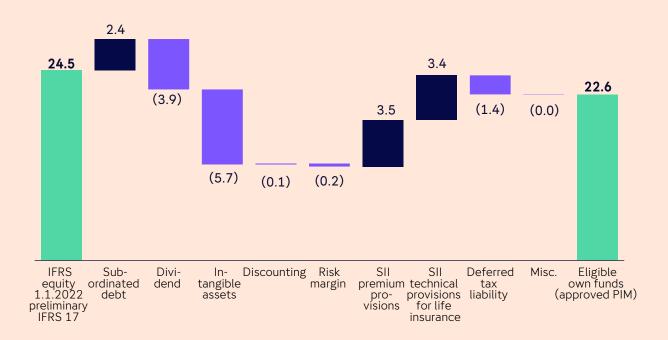
Risk Adjustment

- Percentile approach; ultimate risk
 - 85% per legal entity (95% 1-year risk)
 - 89% on Group level (97% 1-year risk)
- Aligned with Gjensidige's cost of equity
- General Insurance: RA ~7% of LIC
- Pension: RA ~6% of LRC

No impact on solvency position


- No differences in valuation of financial assets
- Discounting:
 - Remaining difference due to discount rate swap rates under IFRS 17 and EIOPA rates under SII (GI)
- Risk margin/risk adjustment:
 - Risk adjustment under IFRS 17 reduces differences, but still different methods and principles
- Premium provisions and technical provisions:
 - Profit from future exposure part of technical liabilities under IFRS 17, and equity under SII (GI and Pension)
 - Different definitions of contract boundary (GI and Pension)
 - o LRC discounted in SII, but not under IFRS 17 (GI)
- Deferred tax liability:
 - Changes related to different valuation principles as described above

Lower gap with new standards



New standards will give higher volatility in Pension results

- No impact on operations or risk appetite
- Risk diversification reduced due to split of the portfolio into cohorts and groups
- Recognition of loss on onerous contracts
- Profits distributed over the whole coverage period, instead of upon recognition of contracts
- Higher sensitivity to interest rates
 - o Financial assets recognised at fair value
 - Liabilities discounted with market-based interest rates





IFRS 9 and 17 implementation on track



Effective from 1.1.2023
Opening balance 1.1.2022

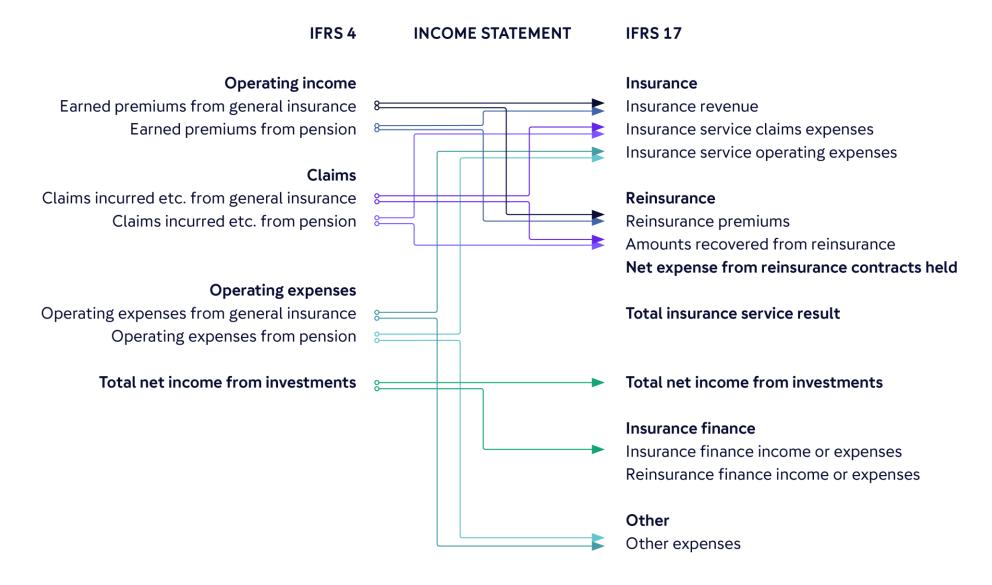


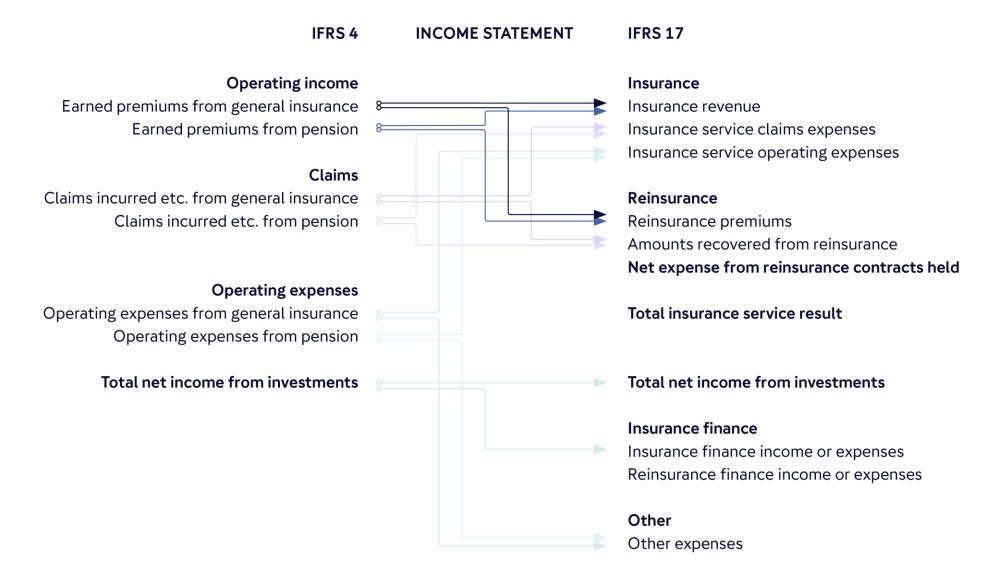
IFRS 17

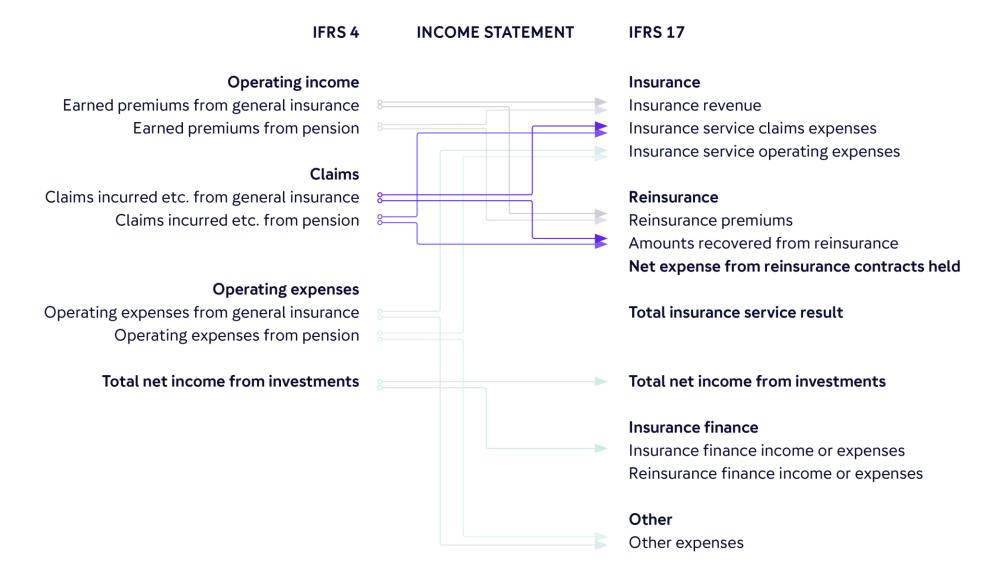
Mandatory for Group entities except
Gjensidige
Pensjonsforsikring

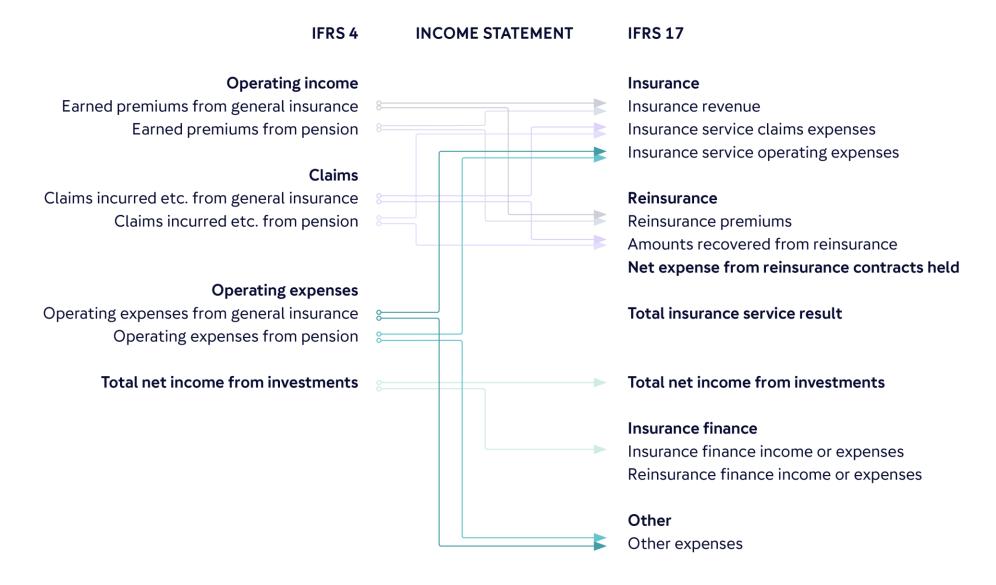
IFRS 9

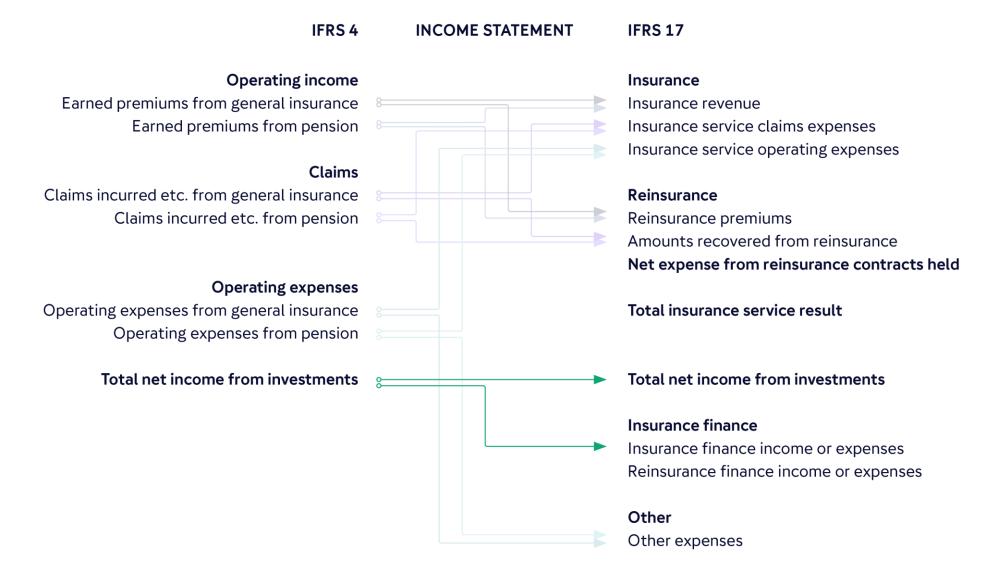
Mandatory for all companies

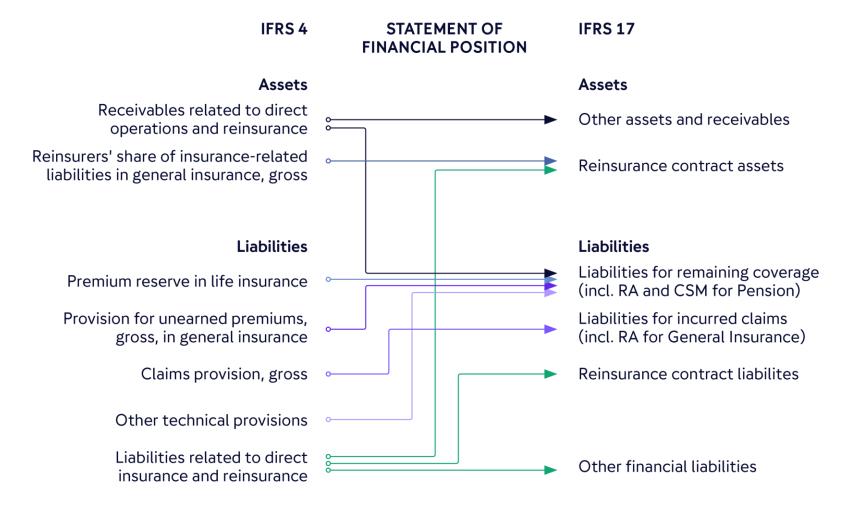


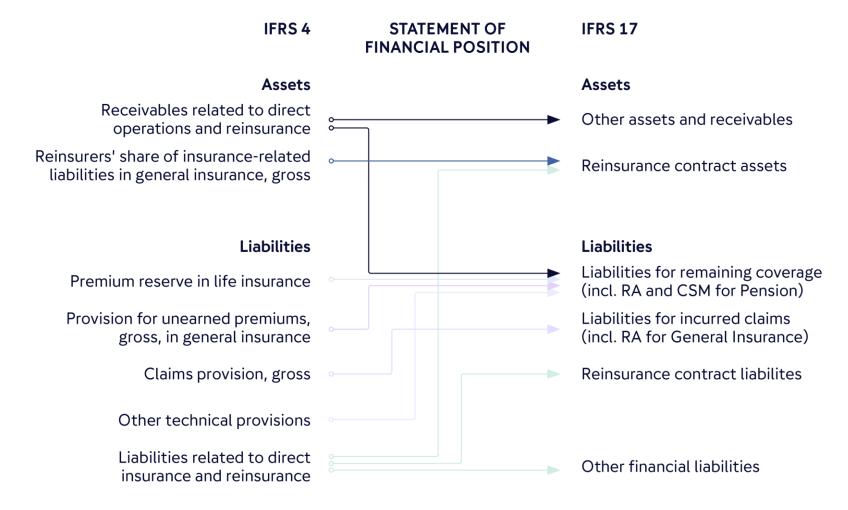


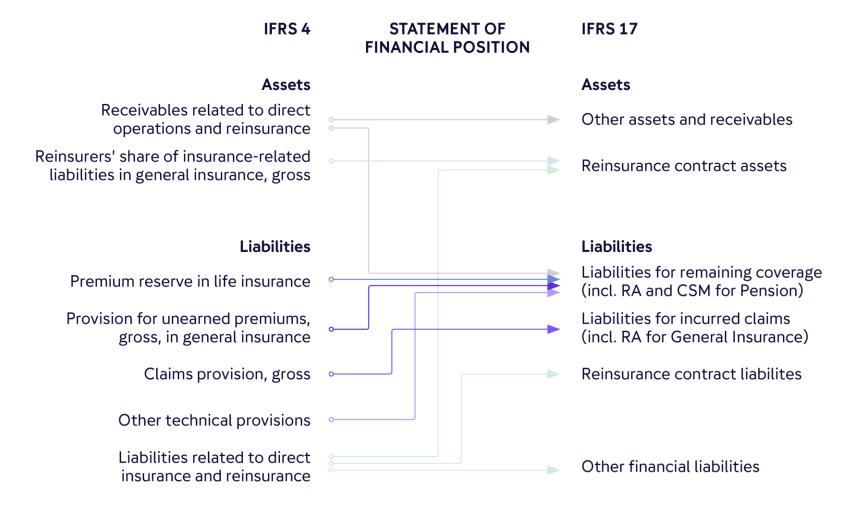


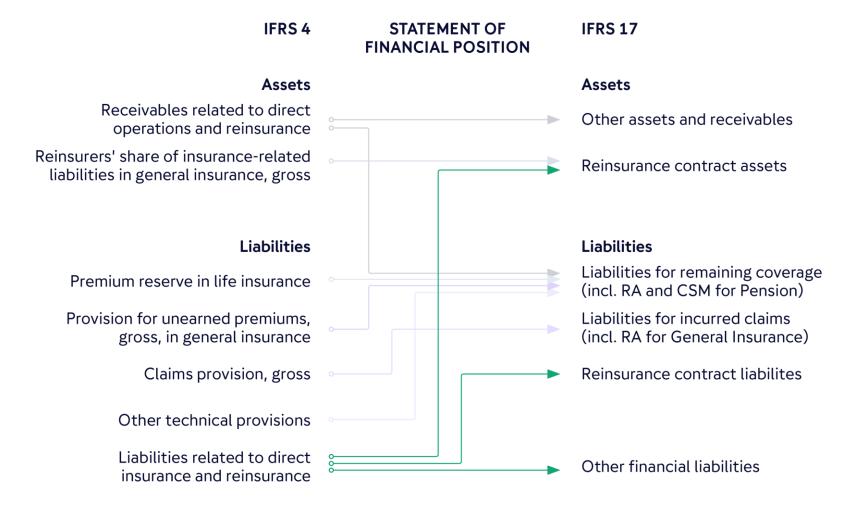












Minor changes in KPIs for General Insurance and Group

Current KPI	New KPI	Change	Definition new KPI
	Loss ratio, gross		Insurance claims expenses/ Insurance revenue
	Net reinsurance ratio		Net expense from reinsurance contracts held/Insurance revenue
Loss ratio	Loss ratio, net	Due to discounting and introduction of RA ¹⁾	Loss ratio, gross + Net reinsurance ratio
Cost ratio	Cost ratio, gross	Due to allocation to other expenses ¹⁾	Insurance operating expenses/ Insurance revenue
Combined ratio	Combined ratio		Loss ratio, net + Cost ratio, gross
Return on equity, Group	Return on equity, Group	Due to lower equity	Profit/average shareholders' equity

IFRS 17 improves General Insurance KPIs

Discounting reduces loss ratio



 Positive effect from discounting and larger denominator (Insurance revenue), partly offset by changes in RA

Reclassification reduces cost ratio



- Costs related to education and new products classified as Other expenses
- Larger denominator (Insurance revenue)

Improved combined ratio

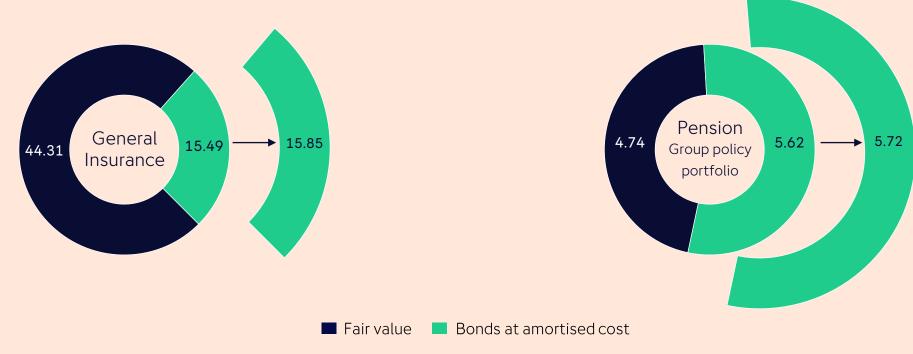


 Reflecting positive effects from loss ratio and cost ratio

1) Excess reserves not included 25

IFRS 9 - financial assets measured at FVTPL


NOK bn As at 1.1.2022



Key messages

- Fundamental economics of our business remain unchanged
- No major impact on earnings
- No change in solvency position or dividend policy
- Lower equity for opening balance 2022
- New KPIs and adjusted definitions of some current KPIs
- Revised financial targets from 2023, reflecting new accounting standards and higher interest rates

Annual financial targets from 2023





Investor Relations

Mitra Hagen Negård

Head of Investor Relations

Mitra-Hagen.Negard@gjensidige.no

Mobile: (+47) 957 93 631

Marius Michelsen Fjellbo

Investor Relations Officer

Marius-Michelsen.Fjellbo@gjensidige.no

Mobile: (+47) 995 67 593

Address: Schweigaards gate 21, PO Box 700 Sentrum, 0106 Oslo, Norway, gjensidige.no/ir